


Reference Sheets for Next Generation Mathematics Assessments

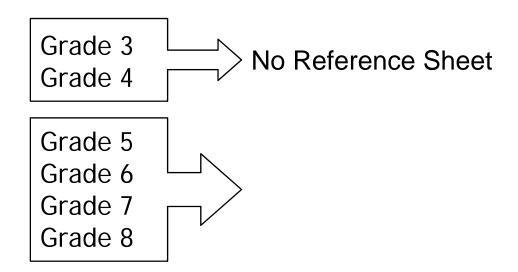
Please go to www.nysed.gov


1st - click "New York Next Generation Learning Standards" (under "Updates from Commissioner Elia on the right")

2nd - click "Mathematics Standards"



Current Reference Sheets









The purpose of a reference sheet is to contain information that students are expected to apply, but not necessarily memorize.

Let's take a look at the Standards NY-6.RP.3d





NY-6.G.2 Find volumes of right rectangular prisms with fractional edge lengths in the context of solving real-world and mathematical problems.

NY-5.MD.5a Find the volume of a right rectangular prism with whole-number side lengths by packing it with unit cubes, and show that the volume is the same as would be found by multiplying the edge lengths, equivalently by multiplying the height by the area of the base.

NY-5.MD.5b Apply the formulas $V = I \times w \times h$ and $V = B \times h$ for rectangular prisms to find volumes of right rectangular prisms with whole-number edge lengths in the context of solving real world and mathematical problems.

NY-6.G.1 Find area of triangles, trapezoids,

and other polygons by composing into rectangles or decomposing into triangles and quadrilaterals. Apply these techniques in the context of solving real-world and mathematical problems.

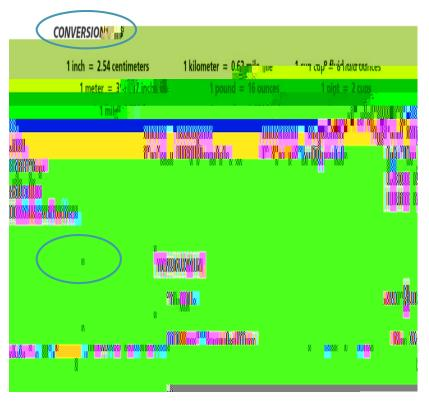
NY-4.MD.3 Apply the area and perimeter

formulas for rectangles in real world and mathematical problems.

NY-3.MD.7a **Find the area** of a rectangle with wholenumber side lengths by tiling it, and show that the area is the same as would be found by multiplying the side lengths.

NY-3.MD.7b Multiply side lengths to find areas of rectangles with whole-number side lengths in the context of solving real world and mathematical problems, and represent whole-number products as rectangular areas in mathematical reasoning.

NY-3.MD.8a Solve real world and mathematical problems involving **perimeters** of polygons, including finding the perimeter given the side lengths or finding one unknown side length given the perimeter and other side lengths.



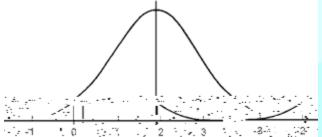
NY-AII-S.ID.4a. Recognize whether or not a **normal curve** is appropriate for a given data set.

NY-AII-S.ID.4b If appropriate, determine population percentages using a graphing calculator for an appropriate normal curve.

NY-AII-S.IC.2 Determine if a value for a sample proportion or sample mean is likely to occur based on a given simulation.

Figures

Other



TASK 1

- How do you provide formulas or other applied information to students in the classroom? What role does this play in supporting learning and assessment?
- What do students need to memorize vs. apply for their current grade level? What about information from prior grade levels?

Unit Conversions

Definitions

Formulas

Common figures

Which formulas, conversions, and/or other information do you think should be on a reference sheet?

TASK 2

- Following your discussion, create one list of recommended formulas, conversions, etc. per table (each table has been assigned a grade level.
- NYSED staff will collect the list from each table.



Please go to the Rochester Regional Supporting All Students Conference page and complete the survey regarding Reference Sheets.